

Email: sales@autel.com Web: www.autel.com

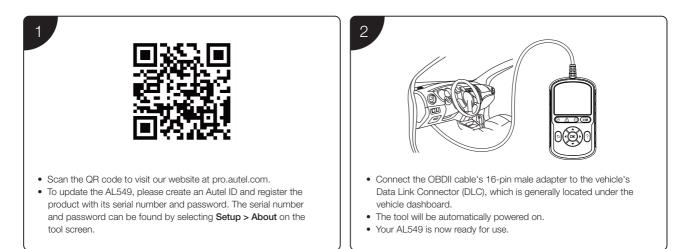
## Quick Reference Guide

AutoLink AL549

Thank you for purchasing this Autel tool. This tool is manufactured to a high standard and will provide years of trouble-free performance when used in accordance to these instructions and properly maintained.

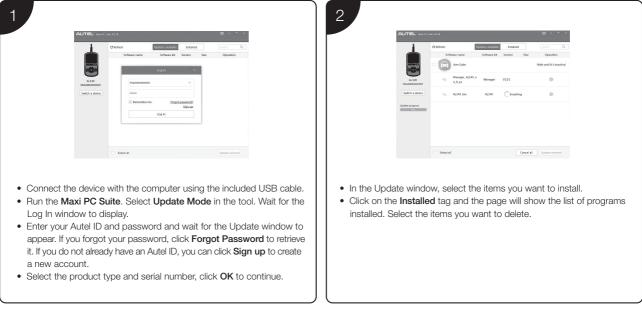
## **Getting Started**

**IMPORTANT:** Before operating or maintaining this unit, please read these instructions carefully. Failure to use this unit correctly may cause damage and/or personal injury and will void the product warranty.



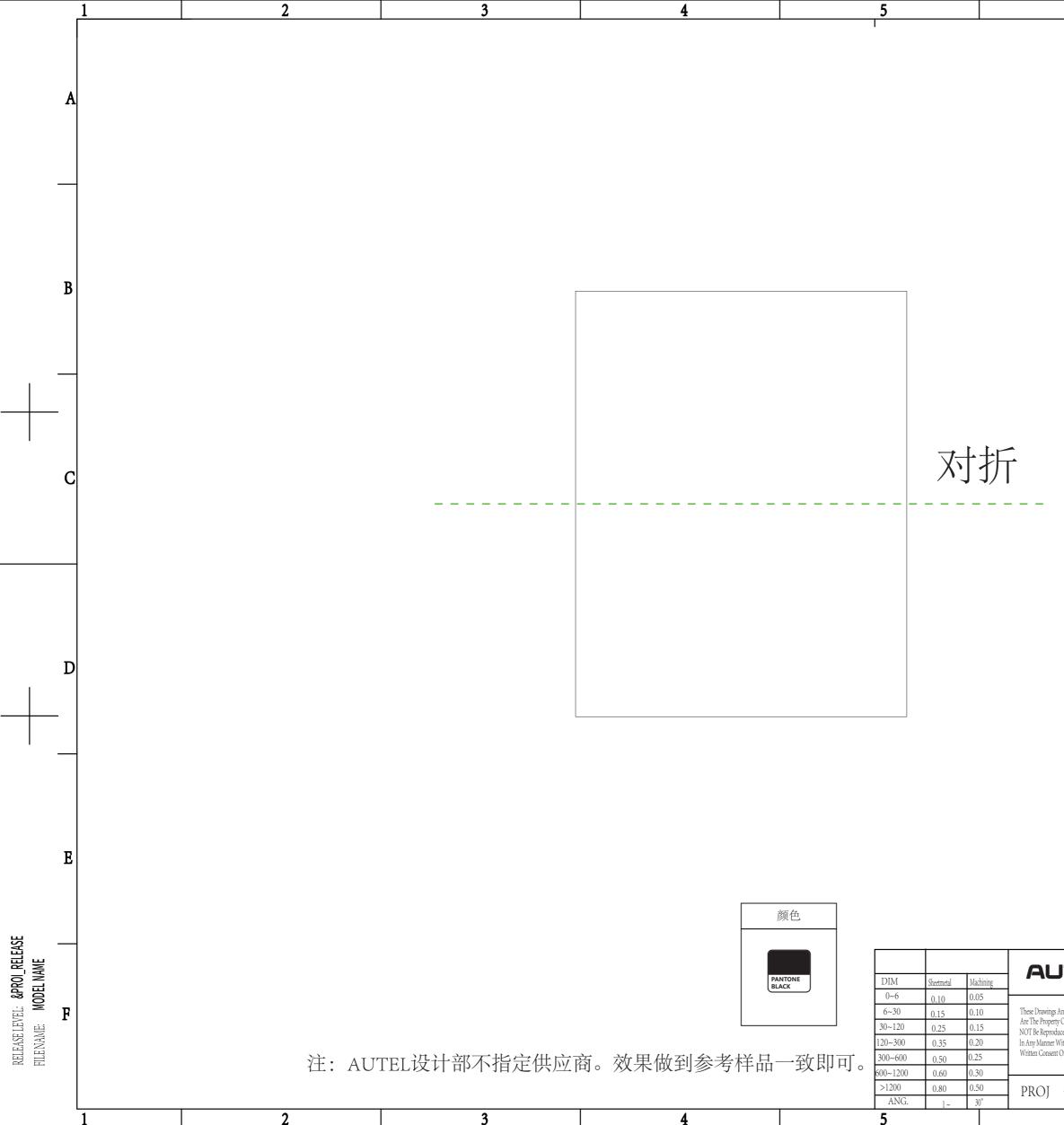
## Software Update and Delete

Please download the **Maxi PC Suite** from: **www.autel.com** > **Support** > **Downloads** > **Autel Update Tools**, and install to your windows-based computer.



NOTE: The interfaces in this quick guide are for reference only.

## For service and support, please contact us.



		7	8	_
REV	POSITION	DATE	DESCRIPTION	
				A

6

E

B

C

D

<b>ITEL</b> 道通科技股份有限公司 Autel Intelligent Technolog Corp.Ltd.		快速指引		
s And Specification	DRAW: 何群	UNIT'S: 190x264mm	DWG NO.:	
ty Of AUTEL .And Shall duced Copyied Or Used	CHKD: 周若时	FINISH:		F
Without The Prior at Of AUTEL	STAD:	MASS(Kg):	PART NO.:	7
<u> </u>	APPD: 李伟斯	SCALE:		
$\bigoplus { \blacksquare }$	sheet: 1 of 1	PRODUCT: AL459	Material: 120g书写纸	
6		7	8	-