AUTEL MAXIRT R100

HOW INFRARED DIAGNOSTICS


A TECHNICIAN'S 6TH SENSE




TURBOCHARGING



HEATED SEATS



FUSE BOX



HEAT/AC SYSTEM







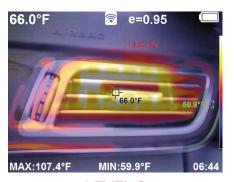




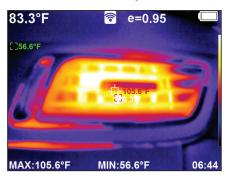
DUAL VIEW



NO INFRARED COLOR PALETTE, ONLY THE UNFILTERED CAMERA IS VISIBLE



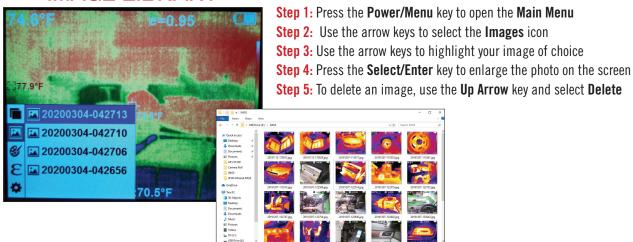
LEVEL 3
50% INFRARED COLOR PALETTE AND
50% UNFILTERED CAMERA ARE VISIBLE



LEVEL 5

NO UNFILTERED CAMERA, ONLY THE
INFRARED COLOR PALETTE IS VISIBLE

IMAGE LIBRARY



Connect IR100 to a PC to view and upload library

CONNECT TO TABLET



- Step 1: Press the Power/Menu key to open the Main Menu
- Step 2: Use the arrow keys to select Settings, then select the Wi-Fi icon
- Step 3: Turn the Wi-Fi option to On
- **Step 4:** Use a MaxiSYS tablet or smart device to search for a Wi-Fi hotspot *(the name will be the tool serial number)*
- Step 5: Once connected, use a web browser and enter the IP address: 192.168.230.1

